Signal pillars













Mounting components

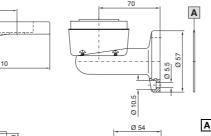
for wall/base mounting

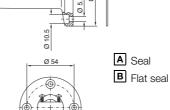
Fig.	Mounting component	Colour	Suitable for	Model No.	
			LED compact	modular	woder No.
1	Bracket for wall mounting, including rubber gland for concealed cable routing	Black	•	-	2372.110
2	Bracket for connection component	Black	-	■ 1)	2374.040
3	For side cable outlet	Black	-	■ 1)	2374.080

Also required:

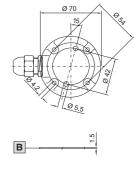
1) Connection component 2368.010, see page 717

Bracket for wall mounting Bracket for connection component





side cable outlet

















Mounting components

for support arm systems

For external mounting of a signal pillar on the plastic cover of the support arm components.

			Suitable for signal pillar			
Fig.	Mounting component	Colour	LED compact	modular	Model No.	
4	for support arm system CP 40, steel – Angle piece 90° 6501.140	RAL 7024 (graphite grey)	■ 1)	= 2)	2375.030	
5	for support arm system CP 60 - Angle adaptor 90° for support arm combination CP 60 to CP 40 6206.640 - Angle coupling 90° 6206.380 - Angle piece 90° 6206.600 - Intermediate hinge 6206.620 - Wall-mounted hinge 6206.740 - Top-mounted joint 6206.700	RAL 7024 (graphite grey)	■ 1)	= 2)	6206.900	
6	for support arm system CP 120 – Angle coupling 90° 6212.380 – Angle piece 90° 6212.600 – Intermediate hinge 6212.620 – Wall-mounted hinge 6212.740 – Top-mounted joint 6212.700	RAL 7024 (graphite grey)	■ 1)	2 2)	6212.900	
	for support arm system CP 180 – Angle piece 90° 6218.600 – Top-mounted joint 6218.700	RAL 7024 (graphite grey)	1)	= 2)	6212.900	

Also required:

- 1) Connection adaptor 2372.120, see page 716
 2) Connection component 2368.000, see page 717