

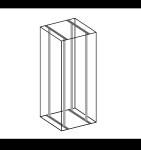
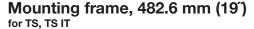
## Network/server enclosures TS IT

### **Accessories**









Firmly linked 482.6 mm (19") mounting frame for integration of a 482.6 mm (19") mounting level within a TS frame structure. Profiles analogous to TS IT for complete system compatibility, including tool-free assembly. Depth-variable mounting between the roof and base frames. Individual height units bi-directionally numbered. Mounting frame at the front, prepared for the integration of cable management and Dynamic Rack Control (RFID), mounting frame at the rear for space-saving integration of the PDU busbar, in the Zero-U space on both sides.

Load capacity:

 Up to 1,000 kg static load, with even load distribution on two mounting frames, with full installation.

Width mm	Height mm	Installation position	Packs of	Model No.	
600	1800	front	1 pc(s).	5501.242	
600	1800	rear	1 pc(s).	5501.245	
800	1800	front	1 pc(s).	5501.252	
800	1800	rear	1 pc(s).	5501.255	
600	2000	front	1 pc(s).	5501.262	
600	2000	rear	1 pc(s).	5501.265	
800	2000	front	1 pc(s).	5501.272	
800	2000	rear	1 pc(s).	. 5501.275	
600	2200	front	1 pc(s). <b>5501.282</b>		
600	2200	rear	1 pc(s).	5501.285	
800	2200	front	1 pc(s).	5501.292	
800	2200	rear	1 pc(s). <b>5501.295</b>		

#### Material:

- Sheet steel

#### Surface finish:

Primed

#### Colour:

- RAL 9005

#### Supply includes:

Assembly parts

#### Note:

 The outer mounting level of the enclosure frame is left free for other installed equipment; all-round compartmentalisation with air baffle plates is supported.

**Available from November 2014** 



# Additional fastening attachment for mounting angles

#### for TS IT

Prevents the mounting angles from twisting in case of unevenly distributed loads. Secured directly between the mounting angle and a mounting section on the outer mounting level of the TS frame structure. Tool-free mounting, with optional screw fastening.

#### Material:

Sheet steel

Model No.	Packs of	For enclosure width mm
5501.225	2 pc(s).	600
5501.235	2 pc(s).	800

#### Surface finish:

Spray-finished

#### Colour:

- RAL 9005

#### Supply includes:

Assembly parts



# Gland plate, one-piece, vented for TS, TS IT

To completely cover the open base assembly in one piece. Perforated over the entire surface. Cold air is able to flow in from the base or base/plinth area. This ensures the inflow of cold air, particularly in enclosures with rack climate control. With rear brush strip for user-friendly cable entry from below over the entire enclosure width. Integral card guides mean that filter mats are easily accommodated and replaced.

#### Material:

Sheet steel

### Surface finish:

Zinc-plated

# Gland plate with filter mat, including assembly parts

Model No.	Packs	losures	For end
Model No.	of	Depth mm	Width mm
5502.310	1 pc(s).	600	800
5502.330	1 pc(s).	800	800
5502.340	1 pc(s).	1000	600
5502.350	1 pc(s).	1000	800
5502.360	1 pc(s).	1200	600
5502.370	1 pc(s).	1200	800



## Also required:

 Base mount for TS IT in accordance with the enclosure depth, see Cat. 34, page 524



#### Accessories:

Spare filter mat, 5502.380